

Product Description

Pioneering GTPase and Oncogene Product Development since 2010

ALG2 RABBIT PAB

Cat.#: S216978

Product Name: Anti-ALG2 Rabbit Polyclonal Antibody

Synonyms: CDGIi; NET38; hALPG2

UNIPROT ID: Q9H553 (Gene Accession - BC017876)

Background: This gene encodes a member of the glycosyltransferase 1 family. The encoded protein acts as an alpha 1,3 mannosyltransferase, mannosylating Man(2)GlcNAc(2)-dolichol diphosphate and Man(1)GlcNAc(2)-dolichol diphosphate to form Man(3)GlcNAc(2)-dolichol diphosphate. Defects in this gene have been associated with congenital disorder of glycosylation type Ih (CDG-Ii). Alternative splicing results in multiple transcript variants.

Immunogen: Fusion protein of human ALG2

Applications: ELISA, IHC

Recommended Dilutions: IHC: 50-200; ELISA: 2000-5000

Host Species: Rabbit

Clonality: Rabbit Polyclonal

Isotype: Immunogen-specific rabbit IgG **Purification:** Antigen affinity purification **Species Reactivity:** Human, Mouse

Constituents: PBS (without Mg2+ and Ca2+), pH 7.4, 150 mM NaCl, 0.05% Sodium Azide and 40%

glycerol

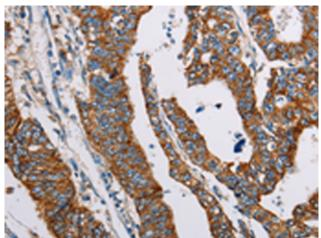
Research Areas: Cell Biology

Storage & Shipping: Store at -20°C. Avoid repeated freezing and thawing

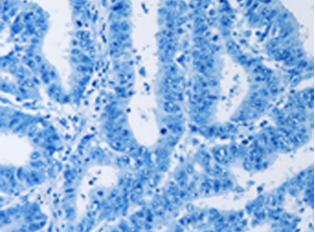


Product Description

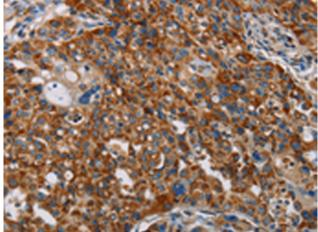
Pioneering GTPase and Oncogene Product Development since 2010



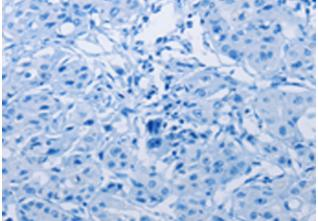
Immunohistochemistry analysis of paraffin embedded Human gasrtic cancer tissue using 216978(ALG2 Antibody) at a dilution of 1/35(Cytoplasm).



In comparision with the IHC on the left, the same paraffin-embedded Human gasrtic cancer tissue is first treated with the fusion protein and then with 216978(Anti-ALG2 Antibody) at dilution 1/35.



The image on the left is immunohistochemistry of paraffinembedded Human lung cancer tissue using 216978(Anti-ALG2 Antibody) at a dilution of 1/35.



In comparision with the IHC on the left, the same paraffin-embedded Human lung cancer tissue is first treated with fusion protein and then with D221579(Anti-ALG2 Antibody) at dilution 1/35.