

## **Product Description**

Pioneering GTPase and Oncogene Product Development since 2010

## **ALPHA SMOOTH MUSCLE ACTIN (3G2) MOUSE MAB**

Cat.#: N261262

Product Name: Anti-alpha Smooth Muscle Actin (3G2) Mouse Monoclonal

**Antibody** 

Synonyms: ACTA2; ACTSA; ACTVS; GIG46; Actin; aortic smooth muscle;

Alpha-actin-2; Cell growth-inhibiting gene 46 protein; α-SMA

**UNIPROT ID:** P62736

**Background:** Involved in the interaction of plaque proteins and intermediate filaments mediating cell-cell adhesion. Defects in ACTA2 are the cause of aortic aneurysm familial thoracic type 6 (AAT6) [MIM:611788]. They are primarily associated with a characteristic histologic appearance known as 'medial necrosis' or 'Erdheim cystic medial necrosis' in which there is degeneration and fragmentation of elastic fibers, loss of smooth muscle cells, and an accumulation of basophilic ground substance.

**Immunogen:** Synthetic Peptide of α-SMA **Applications:** WB,IHC-F,IHC-P,ICC/IF

**Recommended Dilutions:** WB: 1/500-1/1000 IHC: 1/50-1/100 IF: 1/50-1/200

**Host Species:** Mouse

**Clonality:** Mouse Monoclonal

**Clone ID:** 3G2-2G9-4G5

MW: Calculated MW: 42 kDa; Observed MW: 42 kDa

Isotype: IgG1

Purification: Affinity Purified

**Species Reactivity:** Human, Mouse, Rat

**Conjugation:** Unconjugated **Modification:** Unmodified

Constituents: PBS (without Mg2+ and Ca2+), pH 7.3 containing 50%

glycerol, 0.5% BSA and 0.02% sodium azide


**Research Areas:** Signal Transduction

Storage & Shipping: Store at -20°C. Avoid repeated freezing and thawing

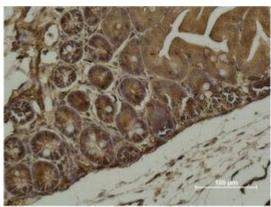


## **Product Description**


Pioneering GTPase and Oncogene Product Development since 2010



Western blot analysis of alpha Smooth Muscle Actin (3G2) in Hela, A549, HL6, U2OS, C6 lysates using alpha Smooth Muscle Actin (3G2) antibody



Immunohistochemistry analysis of paraffin-embedded mouse Cecal Tissue using alpha Smooth Muscle Actin (3G2) antibody. High-pressure and temperature Sodium Citrate pH 6.0 was used for antigen retrieval.



Western blot analysis of alpha Smooth Muscle Actin (3G2) in ???¤Smooth Muscle Actin in rat Brain, MCF-7, C6 and 3T3 lysates using alpha Smooth Muscle Actin (3G2) antibody