

Product Description

Pioneering GTPase and Oncogene Product Development since 2010

ARRDC4 RABBIT PAB

Cat.#: S222312

Product Name: Anti-ARRDC4 Rabbit Polyclonal Antibody

Synonyms:

UNIPROT ID: Q8NCT1 (Gene Accession - NP_899232)

Background: Functions as an adapter recruiting ubiquitin-protein ligases to their specific substrates (By similarity). Plays a role in endocytosis of activated G protein-coupled receptors (GPCRs) (Probable). Through an ubiquitination-dependent mechanism plays also a role in the incorporation of SLC11A2 into extracellular vesicles (By similarity). May play a role in glucose uptake

(PubMed:19605364).

Immunogen: Synthetic peptide of human ARRDC4

Applications: ELISA, IHC

Recommended Dilutions: IHC: 50-100; ELISA: 5000-10000

Host Species: Rabbit

Clonality: Rabbit Polyclonal

Isotype: Immunogen-specific rabbit IgG **Purification:** Antigen affinity purification **Species Reactivity:** Human, Mouse

Constituents: PBS (without Mg2+ and Ca2+), pH 7.4, 150 mM NaCl, 0.05% Sodium Azide and 40%

glycerol

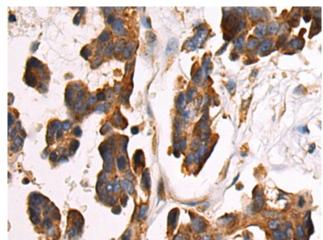
Research Areas: Cell Biology

Storage & Shipping: Store at -20°C. Avoid repeated freezing and thawing

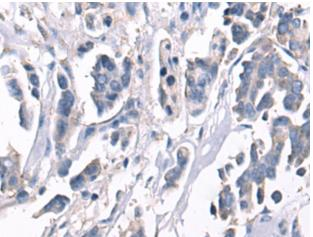


Product Description

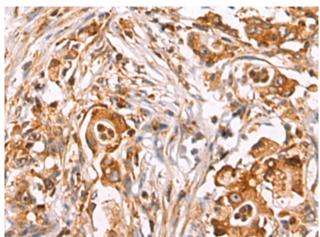
Pioneering GTPase and Oncogene Product Development since 2010



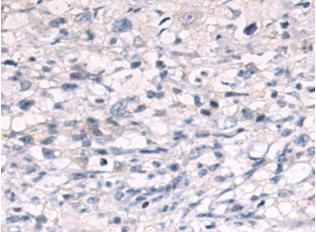
Immunohistochemistry analysis of paraffin embedded Human colorectal cancer tissue using 222312(ARRDC4 Antibody) at a dilution of 1/35(Cytoplasm).



In comparision with the IHC on the left, the same paraffin-embedded Human colorectal cancer tissue is first treated with the synthetic peptide and then with 222312(Anti-ARRDC4 Antibody) at dilution 1/35.



The image on the left is immunohistochemistry of paraffinembedded Human gastric cancer tissue using 222312(Anti-ARRDC4 Antibody) at a dilution of 1/35.



In comparision with the IHC on the left, the same paraffin-embedded Human gastric cancer tissue is first treated with synthetic peptide and then with D264373 (Anti-ARRDC4 Antibody) at dilution 1/35.