

Product Description

Pioneering GTPase and Oncogene Product Development since 2010

ATP1B1 RABBIT MAB

Cat.#: N261892

Product Name: Anti-ATP1B1 Rabbit Monoclonal Antibody

Synonyms: Adenosinetriphosphatase; ATP1B; ATP1B1; Atpb 1; ATPBS

UNIPROT ID: P05026

Background: This is the non-catalytic component of the active enzyme, which catalyzes the hydrolysis of ATP coupled with the exchange of Na(+) and K(+) ions across the plasma membrane. The beta subunit regulates, through assembly of alpha/beta heterodimers, the number of sodium pumps transported to the plasma membrane.

Immunogen: A synthetic peptide of human ATPIBI

Applications: WB,IHC-P

Recommended Dilutions: WB: 1/500-1/1000 IHC: 1/50-1/100

Host Species: Rabbit

Clonality: Rabbit Monoclonal

Clone ID: R02-8B6

MW: Calculated MW: 35 kDa; Observed MW: 45-55 kDa

Isotype: IgG

Purification: Affinity Purified
Species Reactivity: Human,Rat
Conjugation: Unconjugated
Modification: Unmodified

Constituents: PBS (without Mg2+ and Cg2+), pH 7.3 containing 50%

glycerol, 0.5% BSA and 0.02% sodium azide

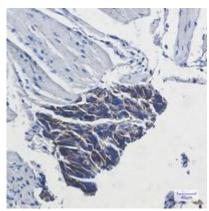
Research Areas: Signal Transduction

Storage & Shipping: Store at -20°C. Avoid repeated freezing and thawing




Product Description


Pioneering GTPase and Oncogene Product Development since 2010



Immunohistochemistry analysis of paraffin-embedded Human colon cancer using ATP1B1 antibody. High-pressure and temperature Sodium Citrate pH 6.0 was used for antigen retrieval.



Western blot analysis of ATP1B1 in Caco2 lysates using ATP1B1 antibody.



Western blot analysis of ATP1B1 in rat Brain lysates using ATP1B1 antibody.