

Product Description

Pioneering GTPase and Oncogene Product Development since 2010

CYTOKERATIN 18 RABBIT MAB

Cat.#: N262103

Product Name: Anti-Cytokeratin 18 Rabbit Monoclonal Antibody

Synonyms: Cell proliferation inducing gene 46 protein; Cell proliferation inducing protein 46; Cell proliferation-inducing gene 46 protein; CK 18; CK-18; CK18; CYK 18; CYK18; Cytokeratin 18; Cytokeratin endo B;

Cytokeratin-18; K 18; K18; K1C18_HUMAN; Keratin 18; Keratin D; keratin; type I

cytoskeletal 18; Keratin-18; KRT18.

UNIPROT ID: P05783

Background: K18 a type I cytoskeletal keratin. The keratins are intermediate filament proteins responsible for the structural integrity of epithelial cells and are subdivided into cytokeratins and hair keratins. Keratin 18 and its filament partner keratin 8 are perhaps the most commonly found members of the intermediate filament gene family.

Immunogen: A synthetic peptide of human Cytokeratin 18

Applications: WB,IHC-F,IHC-P,ICC/IF

Recommended Dilutions: WB: 1/500-1/1000 IHC: 1/50-1/100 IF: 1/50-1/200

Host Species: Rabbit

Clonality: Rabbit Monoclonal

Clone ID: R03-5E3

MW: Calculated MW: 48 kDa; Observed MW: 48 kDa

Isotype: IgG

Purification: Affinity Purified
Species Reactivity: Human
Conjugation: Unconjugated
Modification: Unmodified

Constituents: PBS (without Mg2+ and Ca2+), pH 7.3 containing 50%

glycerol, 0.5% BSA and 0.02% sodium azide

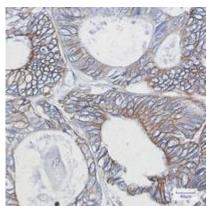
Research Areas: Tags & Cell Markers

Storage & Shipping: Store at -20°C. Avoid repeated freezing and thawing

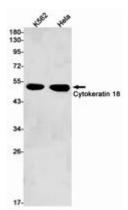


Product Description

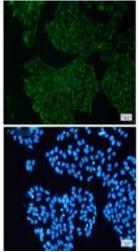
Pioneering GTPase and Oncogene Product Development since 2010



Immunohistochemistry analysis of paraffin-embedded Human colon cancer using Cytokeratin 18 antibody.High-pressure and temperature Sodium Citrate pH 6.0 was used for antigen retrieval.



Western blot analysis of Cytokeratin 18 in K562, Hela lysates using Cytokeratin 18 antibody.



Immunocytochemistry analysis of Cytokeratin 18(green) in Hela using Cytokeratin 18 antibody,and DAPI(blue)