

Product Description

Pioneering GTPase and Oncogene Product Development since 2010

IL31RA RABBIT PAB

Cat.#: S217540

Product Name: Anti-IL31RA Rabbit Polyclonal Antibody

Synonyms: CRL; GPL; CRL3; GLMR; GLM-R; PLCA2; hGLM-R; IL-31RA; PRO21384

UNIPROT ID: Q8NII7 (Gene Accession - BC110490)

Background: The protein encoded by this gene belongs to the type I cytokine receptor family. This receptor, with homology to gp130, is expressed on monocytes, and is involved in IL-31 signaling via activation of STAT-3 and STAT-5. It functions either as a monomer, or as part of a receptor complex with oncostatin M receptor (OSMR). Several alternatively spliced transcript variants encoding different isoforms have been noted for this gene.

Immunogen: Fusion protein of human IL31RA

Applications: ELISA, WB, IHC

Recommended Dilutions: IHC: 25-100;WB: 200-1000;ELISA: 1000-2000

Host Species: Rabbit

Clonality: Rabbit Polyclonal

Isotype: Immunogen-specific rabbit IgG

Purification: Antigen affinity purification

Species Reactivity: Human

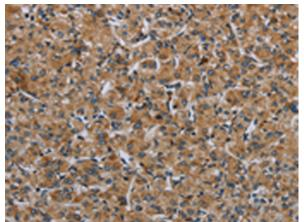
Constituents: PBS (without Mg2+ and Ca2+), pH 7.4, 150 mM NaCl, 0.05% Sodium Azide and 40% glycerol **Research Areas:** Signal Transduction, Epigenetics and Nuclear Signaling, Immunology

Storage & Shipping: Store at -20°C. Avoid repeated freezing and thawing

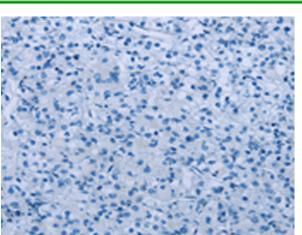


Product Description

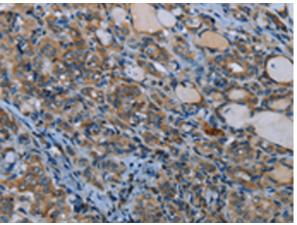
Pioneering GTPase and Oncogene Product Development since 2010

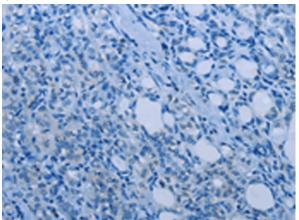


Immunohistochemistry analysis of paraffin embedded Human prostate cancer tissue using 217540(IL31RA Antibody) at a dilution of 1/30(Cytoplasm).

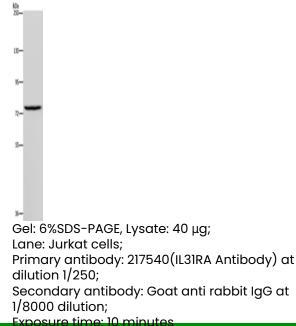


In comparision with the IHC on the left, the same paraffin-embedded Human prostate cancer tissue is first treated with the fusion protein and then with 217540(Anti-IL31RA Antibody) at dilution 1/30.





The image on the left is immunohistochemistry of In comparision with the IHC on the left, the same paraffin-embedded Human thyroid cancer tissue paraffin-embedded Human thyroid cancer tissue using 217540(Anti-IL31RA Antibody) at a dilution of is first treated with fusion protein and then with D222544(Anti-IL31RA Antibody) at dilution 1/30.





Product Description

Pioneering GTPase and Oncogene Product Development since 2010