

Product Description

Pioneering GTPase and Oncogene Product Development since 2010

MAGEA3 RABBIT PAB

Cat.#: S213840

Product Name: Anti-MAGEA3 Rabbit Polyclonal Antibody

Synonyms: HIP8; HYPD; CT1.3; MAGE3; MAGEA6

UNIPROT ID: P43357 (Gene Accession - NP_005353)

Background: This gene is a member of the MAGEA gene family. The members of this family encode proteins with 50 to 80% sequence identity to each other. The promoters and first exons of the MAGEA genes show considerable variability, suggesting that the existence of this gene family enables the same function to be expressed under different transcriptional controls. The MAGEA genes are clustered at chromosomal location Xq28. They have been implicated in some hereditary disorders, such as dyskeratosis congenita.

Immunogen: Synthetic peptide of human MAGEA3

Applications: ELISA, WB, IHC

Recommended Dilutions: IHC: 50-200;WB: 500-2000;ELISA: 2000-5000

Host Species: Rabbit

Clonality: Rabbit Polyclonal

Isotype: Immunogen-specific rabbit IgG **Purification:** Antigen affinity purification

Species Reactivity: Human

Constituents: PBS (without Mg2+ and Ca2+), pH 7.4, 150 mM NaCl, 0.05% Sodium Azide and 40% glycerol

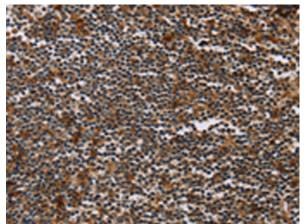
Research Areas: Cancer

Storage & Shipping: Store at -20°C. Avoid repeated freezing and thawing

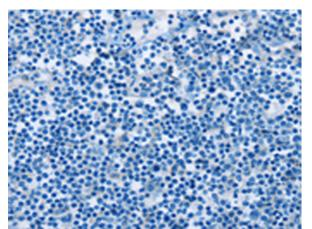


Product Description

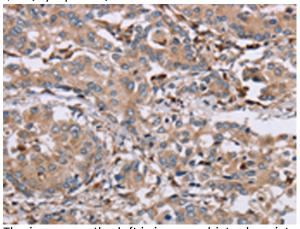
Pioneering GTPase and Oncogene Product Development since 2010



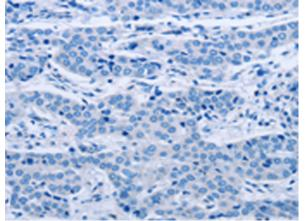
Immunohistochemistry analysis of paraffin embedded Human tonsil tissue using 213840(MAGEA3 Antibody) at a dilution of 1/50(Cytoplasm).




In comparision with the IHC on the left, the same paraffin-embedded Human tonsil tissue is first treated with the synthetic peptide and then with 213840(Anti-MAGEA3 Antibody) at dilution 1/50.



paraffin-embedded Human liver cancer tissue using 213840(Anti-MAGEA3 Antibody) at a dilution first treated with synthetic peptide and then with of 1/50.



The image on the left is immunohistochemistry of In comparision with the IHC on the left, the same paraffin-embedded Human liver cancer tissue is D160932(Anti-MAGEA3 Antibody) at dilution 1/50.



Gel: 10%SDS-PAGE, Lysate: 40 µg; Lane 1-3: Human testis tissue, A549 cells, PC3 cells;

Primary antibody: 213840 (MAGEA3 Antibody) at dilution 1/400;

Secondary antibody: Goat anti rabbit IgG at 1/8000 dilution;

Exposure time: 2



Product Description

Pioneering GTPase and Oncogene Product Development since 2010